

Acquisition of 21 Tai Seng Drive, Singapore 535223

mapleTree logisticstrust

13 Aug 2007



Agenda

Details of the property:

> 21 Tai Seng Drive, Singapore 535223

Impact on MapletreeLog

- Acquisition is DPU-accretive
- Tenant concentration
- Asset mix
- Average lease duration
- Unexpired lease of underlying land
- Geographical allocation of portfolio



21 Tai Seng Drive



The property is located along Tai Seng Drive, an established industrial and commercial area in the eastern part of Singapore.

The property is easily accessible by the Pan Island Expressway, Central Expressway and the Tai Seng MRT station on the soon to be completed Circle line.

- Purchase Price : S\$10.38 million
- Land tenure : Expiring 15 Dec 2050
- Land area : 3,054 sqm (approx.)
 GFA : 6,223 sqm (approx.)
- Vendor : Trivec Singapore Pte Ltd
- Lease terms : Sale and Leaseback to vendor for 5 years from the date of completion of sale with option to extend for a further 5 years
- Outgoings: Land rent, property tax and routine property maintenance will be borne by the tenant.

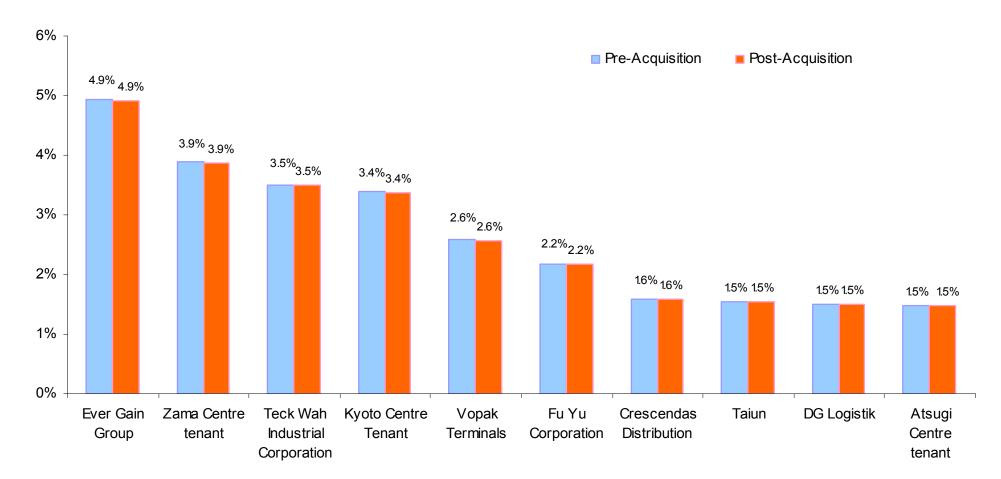


Acquisition is DPU-accretive

	21 Tai Seng Drive	
Total Return (over 10 years)	8.9%	
DPU impact ¹ (proforma annualised impact)	0.03 Singapore cents	

1. Assuming Mapletreelog had purchased, held and operated the property for the financial year ended 31 December 2006 (based on 41 properties) and that the acquisition is 100% locally debt-funded

Better tenant diversification



Top 10 Tenants of the Entire Portfolio by Gross Revenue for the Month of June 2007

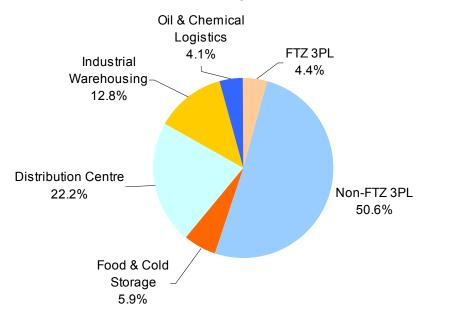
Pre-Acquisition (portfolio of 67 properties, including announced acquisitions)

Post-Acquisition (portfolio of 68 properties, including announced acquisitions and 21 Tai Seng Drive)

Asset mix

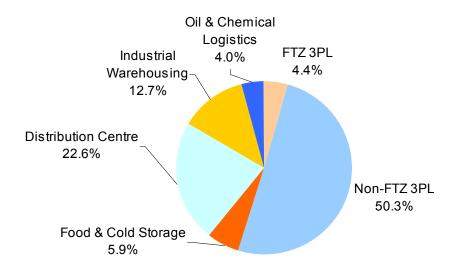
Before the acquisition

Gross Revenue Contribution by Trade (Pre-Acquisition)



After the acquisition

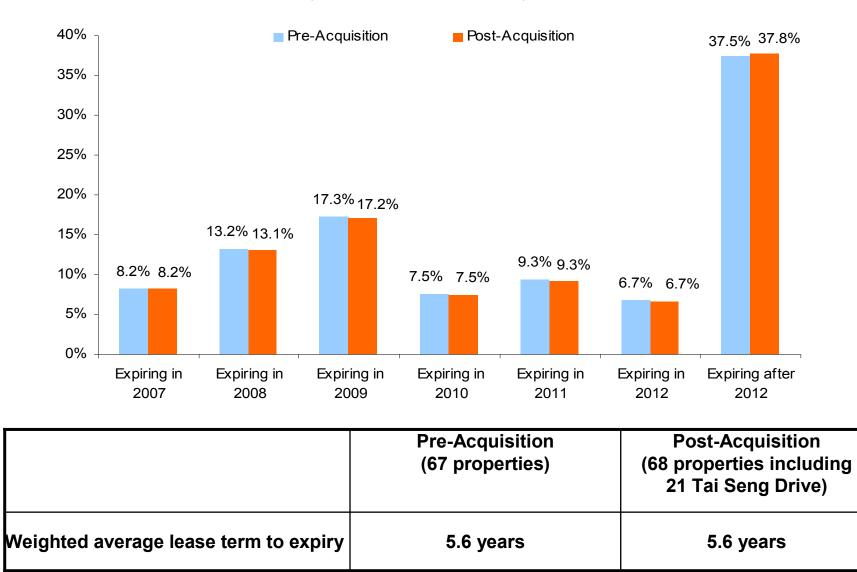
Gross Revenue Contribution by Trade (Post-Acquisition)



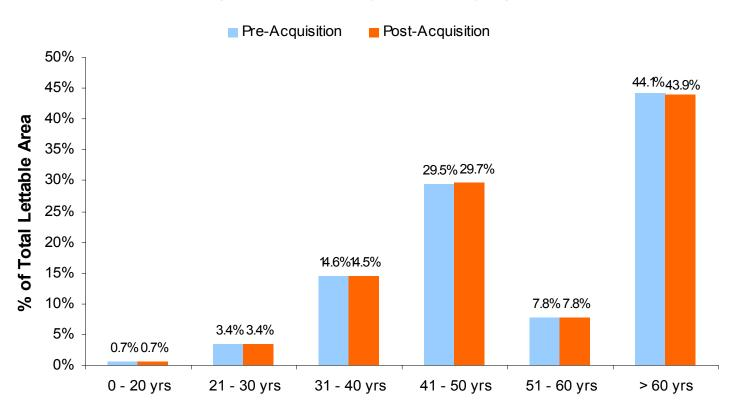
- (1) Pre-Acquisition (portfolio of 67 properties, including announced acquisitions); Post-Acquisition (portfolio of 68 properties, including announced acquisitions and 21 Tai Seng Drive)
- (2) 21 Tai Seng Drive has been classified under the "Distribution Centre" category.
- (3) The charts' Gross Revenue figures are computed for the month of June 2007, assuming that all new acquisitions announced after June 2007 have contributed to the total gross revenue for the month.

Average lease duration

Lease Expiry Profile by Gross Revenue (for the Month of June 2007)



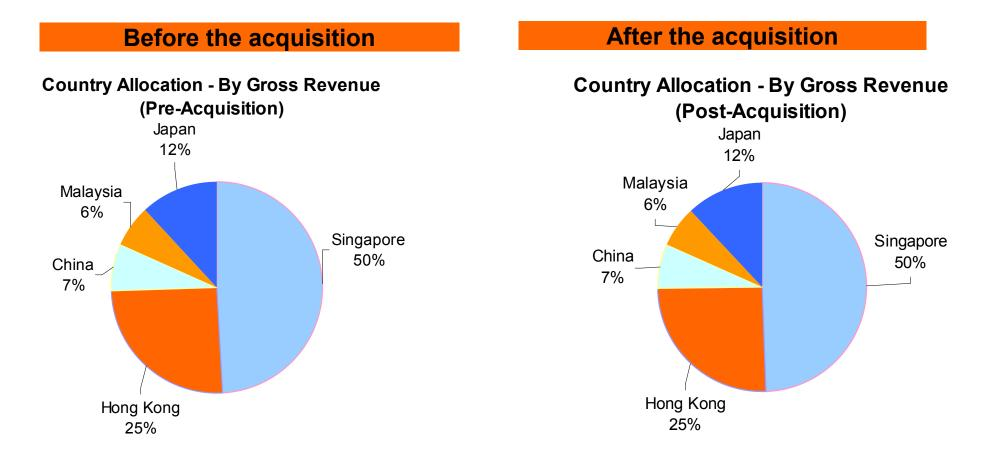
Unexpired lease of underlying land



	Pre-Acquisition (67 properties)	Post-Acquisition (68 properties including 21 Tai Seng Drive)
Weighted average of unexpired lease term of underlying land	150.7 years	150.1 years

* For purposes of computation, land tenure for all the freehold properties is assumed to be 999 years

Geographical allocation of portfolio



- (1) Pre-Acquisition (portfolio of 67 properties, including announced acquisitions); Post-Acquisition (portfolio of 68 properties, including announced acquisitions and 21 Tai Seng Drive)
- (2) The charts' Gross Revenue figures are computed for the month of June 2007, assuming that all new acquisitions announced after June 2007 have contributed to the total gross revenue for the month

Disclaimer

The value of units in MapletreeLog ("Units") and the income from them may fall as well as rise. Units are not obligations of, deposits in, or guaranteed by, the Manager or any of its affiliates. An investment in Units is subject to investment risks, including the possible loss of the principal amount invested. Investors have no right to request the Manager to redeem their Units while the Units are listed. It is intended that Unitholders may only deal in their Units through trading on the SGX-ST. Listing of the Units on the SGX-ST does not guarantee a liquid market for the Units. The past performance of MapletreeLog is not necessarily indicative of its future performance.

This release may contain forward-looking statements that involve risks and uncertainties. Actual future performance, outcomes and results may differ materially from those expressed in forward-looking statements as a result of a number of risks, uncertainties and assumptions. Representatives examples of these factors include (without limitation) general industry and economic conditions, interest rate trends, cost of capital and capital availability, competition from similar developments, shifts in expected levels of property rental income, changes in operating expenses, including employee wages, benefits and training, property expenses and governmental and public policy changes and the continued availability of financing in the amounts and the terms necessary to support future business. You are cautioned not to place undue reliance on these forward looking statements, which are based on current view of management on future events.

- END -

